

# IT8400 High Performance DC Electronic Load



# 

# **IT8400** High performance DC electronic load



IT8400 high-performance DC electronic load has two voltage levels, 600V and 1200V. It supports master-slave connection in parallel with power from 6 kW to 600 kW, and is capable of fast double power loading. It has three current readback ranges with a resolution of up to 40uA. IT8400 has faster loop response and current rising and falling speed. It supports up to 8 working modes. It also has dynamic mode, List, OCP, OPP test, automatic test and battery test functions. IT8400 has built-in CAN, LAN, GPIB, USB, RS232 and analog interfaces, suitable for remote control and system building. In addition, the full protection function makes it well matched with the test of fuel cell, power battery discharge, DC charging pile, BOC, power electronics, solar, automotive high-voltage components, DC-DC, motor and so on.

## FEATURE

- Max.Voltage : 1200V
- Current range: 1.5A~15,000 A
- Power extended to 600 kW through master-slave connection in parallel
- High-precision three current measurement ranges with resolution up to 40uA
- Fast double power loading capability (<3 s)
- 25kHz fast dynamic mode, current rising and falling time is adjustable
- Provide 8 working modes: CC, CV, CR, CP, CC+CV, CV+CR,CR+CC, CP+CC
- 1 kHz continuous sampling rate
- List programming
- The battery discharge function is used to test energy storage devices such as batteries and super capacitors
- CV loop speed is adjustable to match different power supplies

- 500 kHz voltage and current sampling rate
- Time measurement, OCP/OPP test short circuit simulation, automatic test
- Soft start and soft shutdown to prevent voltage fluctuations during on/off
- I-monitor function
- Full protection: OVP, UVP, OCP, OPP, OTP, current oscillation protection, current limit, power limit, reverse alarm, etc.
- Power-off retention memory function, recording up to 100 groups data
- Independent control, easy to maintain and install.
- Built-in standard LAN, USB, RS232, GPIB, CAN and analog, IO interface
- LabVIEW driver and SCPI protocol

IT8400 High performance DC electronic load

Input	600V	1200V	Height
6 kW	IT8406-600-150	IT8406-1200-75	4u
12 kW	IT8412-600-300	IT8412-1200-150	8u
18 kW	IT8418-600-450	IT8418-1200-225	15u
24 kW	IT8424-600-600	IT8424-1200-300	27u
30 kW	IT8430-600-750	IT8430-1200-375	27u

Input	600V	1200V	Height
36 kW	IT8436-600-900	IT8436-1200-450	27u
42 kW	IT8442-600-1050	IT8442-1200-525	37u
48 kW	IT8448-600-1200	IT8448-1200-600	37u
54 kW	IT8454-600-1350	IT8454-1200-675	37u

\* This information is subject to change without notice

### Application

#### Automotive electronics

DC charging station, OBC, DC-DC, generator, motor, fuse, relay, MCU, power electronics devices, sensor.

#### Energy storage

Battery, fuel cell, super capacity

#### Solar

PV modules, power optimizer


#### Electric and electronics devices

UPS, motor, power semiconductor

## Fast loading with double power

The input voltage of IT8400 DC electronic load can reach 1200V. It has a fast double power loading capacity and is available for all models from 6kW to 600kW. You do not need to select the model according to the maximum power during the actual test, which can greatly save your costs.

The input over power and loading time are relevant with the temperature of the electronic load. For example: below 30 °C, IT8400 supports double power loading within 3 seconds. This makes it suitable for instantaneous high-power discharge tests of motors and batteries. For example, simulating the starting of a DC motor, simulating the transient overload characteristics of some power supplies, or instantaneously discharging a high-power battery or fuel cell.





IT8400 High performance DC electronic load

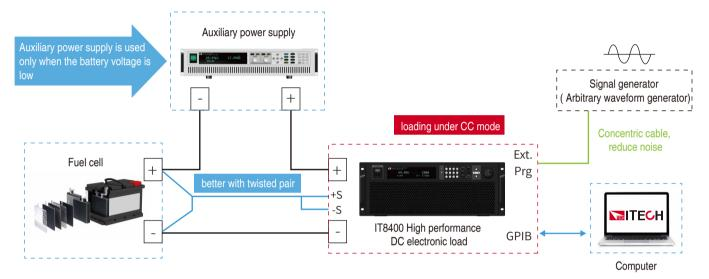
## AC impedance test of fuel cells

IT8400 can be used to check the output impedance of fuel cells. Wire according to the figure below, it should be noted that:

1. Use 4-wire Kelvin wiring to more accurately measure fuel cell output voltage and eliminate voltage drops on power lines. A two-wire system can measure lower voltages.

2. Twist the remote Sense wires together (twisted pair) and separate them from the source leads to reduce noise inductive coupling in the sense wires.

3. Keep the test lines as short as possible to reduce transmission line ringing in case a step load change occurs.

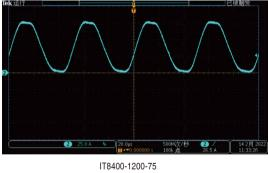


### Higher current rise and fall speed and dynamic speed

Dynamic testing is one of the necessary test items for power supplies. The dynamic mode of IT8400 can be used to measure it.Set the current level, time, rising and falling slope and repeat times, and then you can check if the power supply still works stably when the load current is changed stepwise.

IT8400 supports the programmable dynamic loading mode with 25kHz. The minimum current rise and fall time is 15us. When the loading current changes continuously, the internal monitoring and circuit can minimize the current waveform distortion. So it is well used for transient response test of switching power supply and dynamic discharge test of battery.





IT8400-1200-75 20kHz, 0A-75A

### Multiple built-in communication interfaces

IT8400 DC electronic load has built-in standard LAN, USB, RS232,CAN,GPIB,analog interfaces. It also provides Labview driver and free software IT9000. In addition, it supports SCPI protocol.

It is available for power extension, computer or PLC remote control, system building etc.

IT8400 High performance DC electronic load

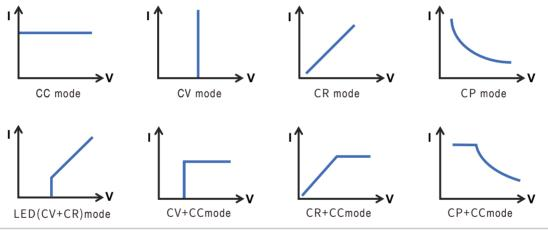
#### 3 Current measurement range

All models of IT8400 series have 3 current measurement ranges. For example, the 1200V, 6kW model, its current can reach 1.5A. In addition, the high resolution (40uA at most) and high accuracy (1.5mA at most) enable it to be widely used in the tests such as solar, power semiconductor devices, automotive electronics and so on.



### 8 Working modes

IT8400 series provides eight kinds of working modes such as CC, CV, CR, CP, CV+CC, CV+CR, CR+CC, CP+CC, which can adapt to the test requirements of various occasions. Among them, the CP mode is often used to UPS battery test, simulate the current change when the battery voltage is decaying. It can also be used to simulate the characteristics of the inputs of DC-DC converters and inverters. The CV+CC mode can be applied to the load simulation battery and test the charging station or the car charger. When the CV is working, the maximum loading current is limited. CR+CC mode is commonly used in the testing of voltage limiting, current limiting characteristics, constant voltage accuracy, and constant current accuracy of on-board chargers, whic



## Application

#### Test of charging station

In the charging station test, when the load works under CV mode and has reached 700V gradually, because the current increases faster (in order to make the load quickly stabilize at 700V), it is easy to trigger overshoot current protection of the charging station.

At this time, we can set the I-limit in the CV+CC mode to make sure that the internal current won't exceed the overshoot value, which can effectively deal with the

above issue.

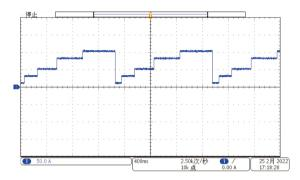
CV+CC mode (I-limit) No current overshoot

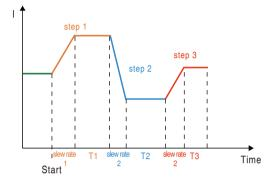
IT8400 High performance DC electronic load

#### List function

Testing of power supplies or batteries often requires complex simulations of operating conditions with different loading currents. The List mode of IT8400 can help to realize it.

In addition, IT8400 DC electronic load also allows programming by both front panel and computer. It synchronizes the triggering of internal or external signals, which makes it easy for system integration and remote control.





## OCP, OPP Tests

OCP and OPP are mainly applied in over-current and over-power point tests of the lithium-battery protection board and power modules. For power supplies, OCP and OPP are designed to guarantee the user's safety and to reduce damage rate. IT8400 DC electronic load can automatically judge the test result according to the set specifications, so the users can save much time in verification of design and production system.

### 10kHz analog

IT8400 series electronic load has analog control interface, which can be used for industrial control or parallel Expand load power usage.

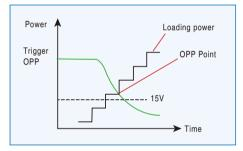
When used for industrial control, use the  $0\sim10V$  output from PLC to control the  $0\sim100\%$  full-scale change of the load. Compared with the real-time control of the host computer, the response time is faster, up to  $10\mu$ s, the single step time is less than 10ms, and the accuracy is acceptable. up to 1%. At the same time, it also has the advantage of unlimited steps. It can be used for battery testing of various complex waveforms, and also for impedance analysis of fuel cells test.

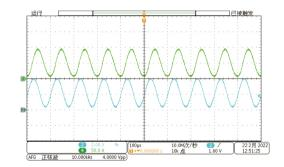
When used for parallel expansion of load power, the analog interface can be used for parallel differential analog control

Compared with the traditional independent LAN port parallel communication, the data is more stable and reliable.

#### Full protections

To avoid instrument damages by incorrect operations or abnormal ambient surroundings, IT8400 provides OVP, OCP, OPP, over heat protection, anti-reverse protection, current limit protection, power limit protection, and etc. When abnormal, IT8400 will immediately stop working to ensure the DUT safety.

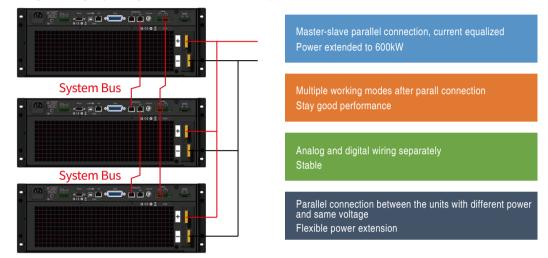






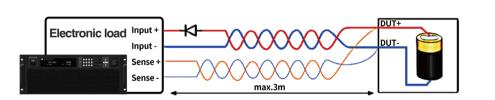
### Master-slave paralleling, flexible power configuration

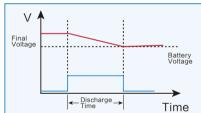
IT8400 series supports master-slave connection in parallel and equalized current. It also supports parallel connection between the units with different power and same voltage. After paralleling connection, all functions of the stand-alone can be realized, including working in CV mode, maximum paralleling up to 600kW. The stand-alone can also work independently and the power configuration is more flexible. It adopts analog and digital wiring separately, which ensure the stable performance of the units.



#### Battery discharge function

IT8400 DC electronic load has battery discharge function, and can perform discharge test under CC, CR, or CP mode. IT8400 can set 3 battery cut-off conditions: voltage, capacity and time. Whenever met any condition, it will automatically stop test. During the test, the battery's voltage, time and already-discharged-capacity can be checked. It can be used in the battery life and reliability test.





#### Battery discharge function

DUT: Lithium-ion battery, battery, fuel cell, super capacity

Advantages:

- Power ranges from 6kW to 600kW, voltage 600V/1200V
- Power extended in parallel connection
- Battery discharge cut-off condition: voltage, capacity, time, help to analyze the decay of battery capacity
- List programming and analog help to simulate multiple waveforms
- 25kHz dynamic response, fast current rise and fall
- Analog dynamic response with 10kHz, no limit for steps, the dynamic loading is good for AC impedance test of fuel cell
- 10kHz continuous V-I sampling for battery discharging Built-in GPIB, LAN, USB, CAN interface, support SCPI, LabVIEW, can be equipped with ITS5300 battery test system

TESTING

IT8400 High performance DC electronic load

Model			IT8406-600-150		
modor	Voltage	0~600V			
Datad	Current	3A	15A		150A
Rated (0~40°C)	Power	1.8KW	10/1	6kW	10071
· · ·	Minimum operating voltage	0.45V@3A	0.525V@15A	UKVV	5.25V@150A
	voltage Range	0~60V	0.02016104	0~600V	5.23V @ 130A
CV Mode	Resolution	1mV		10mV	
	Accuracy	±(0.05%+0.05%FS)		±(0.05%+0.05%FS)	
CC Mode	Range	0~3A	0~15A	1(0.03/0+0.03/01/0)	0~150A
	Resolution	0.1mA	0.5mA		5mA
	Accuracy				
	Range	±(0.05%+0.1%FS) 0.035Ω~10Ω	±(0.05%+0.05%FS)	10Ω~7.5KΩ	±(0.05%+0.05%FS)
CR Mode <sup>*3</sup>	Resolution	0.00012-1012	16bit		
or mode	Accuracy	0.01%+0.08S *2		0.01%+0.0008S	
	Range	0.01/040.000	6KW	0.0170+0.00000	
CP Mode <sup>*3</sup>	Resolution		0.1W		
or mode	Accuracy		0.2%+0.2%FS		
_	Hoodrady		Dynamic mode	_	
_	T1 & T2		20uS~3600S /Res:1 us/10ms/10	0ms	
Dynamic	Accuracy		5uS±100ppm		
Mode	Rising/falling slope	0.0001~0.1A/uS	0.0005~0.75A/uS		0.005~10 A/uS
CC Mode <sup>*4</sup>	Minimum rising time*5	=30uS	0.0005~0.75A/uS ≒20uS		0.005~10 A/us ≒15uS
_	Winning time	.5005	Measuring range	_	-1505
	Range	0~60V		0~600V	
Readback	Resolution	1mV		10mV	
Voltage	Accuracy	±(0.025%+0.025%FS)		±(0.025%+0.025%FS)	
	Range	0~3A	0~15A		0~150A
Readback	Resolution	0.1mA	0.5mA		5mA
Current	Accuracy	±(0.05%+0.1%FS)	±(0.05%+0.05%FS)		±(0.05%+0.05%FS)
	Range	_(	6KW		
Readback	Resolution		0.1W		
Power*2	Accuracy		±(0.2%+0.2%FS)		
	,		Protection range		
0	PP	1.89KW		≒6.05KW	
0	CP	≔3.15A	≒15.75A	0.001.11	≒157.5A
	VP		≒630V		
OTP			=85 °C		
			Specifications		
	Current (CC)	≔3.15A	≒15.75A		≒157.5A
Short Circuit	Voltage (CV)		≑0V		
	Resistance (CR)	≒150mΩ	.07	≔35mΩ	
Input Terminal Impedance			≔1MΩ		
Height			4U		
Weight			40 kg		
v	Voltage		100~240Vac		
AC Insut	Frequency		50/60Hz		
AC Input	Power		250VA max		
	FOWEI		2007711102		

\*1 Voltage/Current is not less than 10%FS (FS is full range)

\*2 Readback resistance range: (1/(1/R+(1/R)\*0.01%+0.08),1/(1/R-(1/R)\*0.01%-0.08) )

\*3 Voltage/Current is not less than 10%FS

\*4 Loading current value is not less than 4%FS\_CCH

\*5 Loading current is not less than 10%FS\_CCH

IT8400 High performance DC electronic load

Model			IT8406-1200-75	
	Voltage		0~1200V	
Dated	Current	1.5A	7.5A	75A
Rated (0~40 <sup>°</sup> C)	Power	1.8KW		6kW
	Minimum operating voltage	1.31V@1.5A	1.5V@7.5A	15V@75A
	voltage Range	0.1~120V	1.5161.56	0.1~1200V
CV Mode	Resolution	10mV		100mV
OV WIDGE	Accuracy	±(0.05%+0.05%FS)		±(0.05%+0.05%FS)
	-	1.5A	7.5A	75A
CC Mode	Range Resolution	40uA	0.2mA	2mA
CC WOULE		0.05%+0.1%FS	0.05%+0.05%FS	0.05%+0.05%FS
	Accuracy	0.20~100	0.0370+0.037010	10Ω~7.5ΚΩ
CR Mode <sup>*3</sup>	Range	0.212~1012	16bit	
CR Mode	Resolution	0.0497 - 0.000 <sup>11</sup>		
	Accuracy	0.01%+0.08S <sup>*2</sup>		0.01%+0.0008S
00.14	Range		6KW	
CP Mode <sup>*3</sup>	Resolution		0.1W	
	Accuracy		0.2%+0.2%FS	
	<b>T1 0 T0</b>		Dynamic mode	
Dynamic	T1 & T2		20uS~3600S /Res:1 us/10ms/100m	S
Mode	Accuracy		5uS±100ppm	
CC Mode <sup>*4</sup>	Rising/falling slope	0.00004~0.05A/uS	0.0002~0.3A/uS	0.002~5A/uS
	Minimum rising time <sup>*5</sup>	≔30uS	≔25uS	≒15uS
	Danas	0~120V	Measuring range	0.40001/
Readback	Range			0~1200V 100mV
Voltage	Resolution	10mV ±(0.025%+0.025%FS) ±(0.		±(0.025%+0.025%FS)
	Accuracy		7.54	
Readback	Range	1.5A 40uA	7.5A 0.2mA	75A
Current	Resolution	400A 0.05%+0.1%FS	0.05%+0.05%FS	2mA
	Accuracy	0.03/0+0.1/0F3	6KW	0.05%+0.05%FS
	Range		0.1W	
Readback Power <sup>•2</sup>	Resolution		±(0.2%+0.2%FS)	
	Accuracy		Protection range	
0		≔1.89KW	=10tection range	≔6.05KW
	)PP	— 1.69K₩ — 1.575A		
	DCP	-1.575A		
	OVP		=1250V	
C	DTP		≒85 °C	
			Specifications	. 70 754
0, , 0, ,	Current (CC)	≒1.575A	≒7.875A	≒78.75A
Short Circuit	Voltage (CV)	₩0V		≒0V
Resistance (CR)		≒875mΩ		≒200mΩ
Input Terminal Impedance			≒1.6MΩ	
Height		40		
Weight			40 kg	
AC Input	Voltage		100~240Vac	
	Frequency		50/60Hz	
	Power		250VA max	

\*1 Voltage/Current is not less than 10%FS (FS is full range)

\*2 Readback resistance range: (1/(1/R+(1/R)\*0.01%+0.08),1/(1/R-(1/R)\*0.01%-0.08) )

\*3 Voltage/Current is not less than 10%FS

\*4 Loading current value is not less than 4%FS\_CCH

 $^{\star}5$  Loading current is not less than 10%FS\_CCH



This information is subject to change without notice.For more information, please contact ITECH.

### Taipei

Add: No.918, Zhongzheng Rd., Zhonghe Dist., New Taipei City 235, Taiwan Web: www.itechate.com TEL: +886-3-6684333 E-mail: info@itechate.com

#### Factory I

Add: No.108, XiShanqiao Nanlu, Nanjing city, 210039, China TEL: +86-25-52415098 Web: www.itechate.com

#### Factory II

Add: No.150, Yaonanlu, Meishan Cun, Nanjing city, 210039, China TEL: +86-25-52415099 Web: www.itechate.com





