



# IT-M7721L/7722L Programmable AC Power Supply

# **APPLICATIONS**

- Energy
- Home Appliance

- Commercial Aerospace
- IEC Conformity Test

- Industrial Electronics
- ATS

Your Power Testing Solution



# IT-M7721L/7722L Programmable AC Power Supply

ITECH newly-launched IT-M7721L/7722L High Performance Programmable AC Power Supply combines intelligence and flexibility, breaks through the huge defects of the traditional AC power source, reduces the size to only 1U Half-Rack, maximizes space utilization. Built-in power meter and arbitrary waveform generator make it convenient to simulate various arbitrary waveform outputs. IT-M7721L/7722L is designed with advanced technologies of programmable AC and DC power supplies, and can be widely used in multiple fields such as power energy products, home appliances, industrial electronics, avionics, military and IEC standards testing.



## **Features**

- 1U Half-Rack compact design, increased space utilization
- AC, DC, AC + DC output modes, DC voltage offset simulation in AC + DC mode
- Built-in AC power meter with powerful functions

- Settable output waveform start/stop phase angle
- Optional interfaces include RS232, CAN, LAN, GPIB, USB\_TMC,USB\_VCP, external analog, IO. Flexible and cost effective

| Model     | Power(AC/DC) | Voltage | Current | Frequency | Volume       |
|-----------|--------------|---------|---------|-----------|--------------|
| IT-M7721L | 300 VA/300 W | 300 V   | 3 A     | 45~100 Hz | 1U Half-Rack |
| IT-M7722L | 600 VA/600 W | 300 V   | 6 A     | 45~100 Hz | 1U Half-Rack |


# **APPLICATIONS**

RD, verification and testing of the small-size power supply production

Communications/Telecommunications

Manufacturing and process control Battery or LCD applications ATE testing

# Your Power Testing Solution IT-M7721L/7722L Programmable AC Power Supply



# 1U Half-Rack Mini size

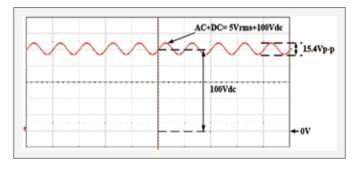
The conventional AC power supplies are much bigger and heavier, difficult to move. The size of IT-M7721L/7722L is only 1U Half-Rack, but its max. power is up to 600VA. Its weight is 4.5kg only. With such high-power density design, the space is better utilized. So it can be portable, convenient for bench testing and good for system building.

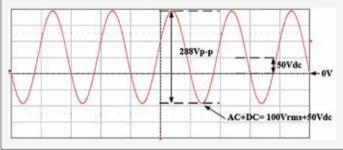


# Your Power Testing Solution IT-M7721L/7722L Programmable AC Power Supply

# Multiple output modes: AC, DC, AC+DC

The output modes of IT-M7721L/7722L series include AC, DC, AC+DC. It can not only provide pure AC or DC output but also AC+DC output mode which can expand application fields and test DC offset element.



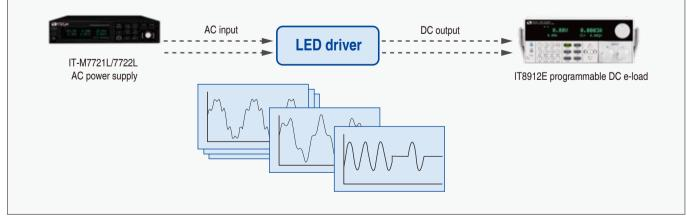


# Output waveform start/stop phase angle is settable

IT-M7721L/7722L supports the initial phase and stop phase of the output waveform settable to meet different test requirements. The initial phase and stop phase are set in the range of 0-360°. By adjusting the phase angle, the user can test the rush current of the product at different positions which is widely applied to various switch current impulse tests and various rectifiers test.



# Application: LED driver, household appliances and other products input surge current and power supply disturbance performance verification



### Built-in AC power meter

IT-M7721L/7722L provides built-in AC power meter which can accurately measure and display 12 parameters on the screen, including rms voltage, rms current, output frequency, active power, power factor, etc. No need for additional power meter. So it can not only reduce test cost but also get rid of the complex connection operation.

# Comprehensive protection

IT-M7721L/7722L provides comprehensive protection, including OVP rms, OVP peak, UVP rms, OCP rms, OCP peak, OCP delay, OPP, OTP and smart fan dysfunctional protection.

# When testing a capacitive load with an AC power supply, the voltage will suddenly drop due to high current impulse, which will lead to failure load. At the same time, excessive surge current will easily cause damage to the AC power supply. Therefore, comprehensive protection is essential for the AC power supply. The picture on the right shows the voltage and current curves of the incandescent bulb tested by the IT-M7721L/7722L .

# Panel operation and remote control

The users can operate easily on the IT-M7721L/7722L front panel; They also come with optional USB,GPIB,LAN and RS-232 interfaces, and an analog interface is also available to support remote control and ATE system quick integration. Supporting LXI and SCPI protocol, the user can remotely control the unit via web-server for convenient control and monitoring.

| Pictures     | Model    | Interface        |
|--------------|----------|------------------|
|              | IT-E1205 | GPIB             |
|              | IT-E1206 | USB/LAN          |
|              | IT-E1207 | RS-232/CAN       |
|              | IT-E1208 | Analog           |
|              | IT-E1209 | USB              |
| $\mathbf{V}$ | IT-E251  | Connection Cable |

\*IT-E251 is standard accessary for three phase installation and serial connection.



Rear panel with optional interfaces

# Your Power Testing Solution IT-M7721L/7722L Programmable AC Power Supply

|  |              | IT-M7721L                | IT-M7722L                             |  |
|--|--------------|--------------------------|---------------------------------------|--|
|  | ·            | AC Inpu                  | t                                     |  |
| Voltage  |              | 100~240Vac               | 100–240Vac                            |  |
| Phase  |              | Single-phase             | Single-phase                          |  |
| Frequency                                      |              | 47~63Hz                  | 47-63Hz                               |  |
| Max.Current                                    |              | 4.3A                     | 8.5A                                  |  |
| Power Factor                                   |              | 0.99(Typical)            | 0.99(Typical)                         |  |
|  |              | AC Outp                  | ut                                    |  |
| Max. Output Power                              |              | 300VA                    | 600VA                                 |  |
| Max. Output Voltage                            |              | 300Vac                   | 300Vac                                |  |
| Output Phase                                   |              | Single-phase             | Single-phase                          |  |
| Current Range(Rms)                             |              | 3A                       | 6A                                    |  |
| Current Range(peak)                            |              | 9A                       | 18A                                   |  |
| Output Frequency Range                         |              | 45~100Hz                 | 45~100Hz                              |  |
| Phase Angle Degree Range                       |              | 0 ~ 359.9°               | 0 ~ 359.9°                            |  |
| THD*1*3  |              | ≤0.3% at 45~100Hz        | ≤0.3% at 45~100Hz                     |  |
| Crest Factor                                   |              | 3                        | 3                                     |  |
| ine Regulation*3                               |              | ≤0.06%                   | ≤0.06%                                |  |
| Load Regulation*3                              |              | ≤0.15%                   | ≤0.15%                                |  |
|  | Resolution   | 0.1V                     | 0.1V                                  |  |
| Output Voltage(Vac)                            | Accuracy     | ±(0.2%+0.2% F.S.)        | ±(0.2%+0.2% F.S.)                     |  |
|  | Resolution   | 0.1 Hz                   | 0.1 Hz                                |  |
| requency                                       | Accuracy     | ±0.1%                    | ±0.1%                                 |  |
| Phana Angla Dagraa                             | Resolution   | 0.1°                     | 0.1°                                  |  |
| Phase Angle Degree<br>Range                    | Accuracy     | 0.5°                     | 0.5°                                  |  |
| DC Offset Value                                | ricouracy    | 20mVdc                   | 20mVdc                                |  |
| Efficiency                                     |              | 75% (Typical)            | 80% (Typical)                         |  |
| Lindicitoy                                     |              | DC Outpu                 |                                       |  |
| Max. output power                              |              | 300W                     | 600W                                  |  |
| Max. output voltage                            |              | ±400V <sub>dc</sub>      | ±400V <sub>dc</sub>                   |  |
| Maximum output current (Rms)                   |              | ±3A                      | ±6A                                   |  |
| DC voltage(Vdc) Accuracy                       |              | ±(0.2%+0.2% F.S.)        | ±(0.2%+0.2% F.S.)                     |  |
| Dynamic Response Time<br>(Full load of 10~90%) |              |                          |                                       |  |
|  |              | ≤0.5ms                   | ≤0.5ms                                |  |
|  |              | Meter                    |                                       |  |
|  | Range        | 0~300V                   | 0~300V                                |  |
|  | Resolution   | 0.1V                     | 0.1V                                  |  |
| C Voltage(Vac)                                 |              |                          | ±(0.25%+0.25% F.S.)                   |  |
|  | Accuracy     | ±(0.25%+0.25% F.S.)      | · · · · · · · · · · · · · · · · · · · |  |
| C current (Rms)                                | Range        | 0.1~3A                   | 0.1~6A                                |  |
|  | Resolution   | 10mA                     | 10mA                                  |  |
|  | Accuracy     | ±(0.5%+0.5% F.S.)        | ±(0.25%+0.25% F.S.)                   |  |
| O aumont (Daala)                               | Range        | 0 ~ 4.25A                | 0~8.5A                                |  |
| AC current (Peak)                              | Resolution   | 10mA                     | 10mA                                  |  |
| 2  | Accuracy     | ±(0.4%+0.8% F.S.)        | ±(0.4%+0.8% F.S.)                     |  |
| OC voltage                                     | Accuracy     | ±(0.25%+0.25% F.S.)      | ±(0.25%+0.25% F.S.)                   |  |
| OC current                                     | Accuracy     | ±(0.25%+0.355% F.S.)     | ±(0.25%+0.355% F.S.)                  |  |
| Frequency                                      | Range        | 45 ~100Hz                | 45~100Hz                              |  |
|  | Resolution*4 | 0.1 Hz                   | 0.1 Hz                                |  |
|  | Accuracy*2   | ±0.1%                    | ±0.1%                                 |  |
| Power (S)                                      | Resolution   | 100mVA                   | 100mVA                                |  |
|  | Accuracy     | ±(0.5%+0.5% F.S.)        | ±(0.5%+0.5% F.S.)                     |  |
|  |              | Other                    |                                       |  |
| Dimension (WxHxD)                              |              | 215 x 44.45(1U) x 450 mm | 215 x 44.45(1U) x 450 mm              |  |
|  |              | 5KG                      | 5KG                                   |  |

\*1 Min voltage for THD test is 100Vac. \*3 Tested with pure resistive load.

\*2 Min voltage for frequency display accuracy is 100Vac.

\*4 The applicable range of frequency resolution is 45~99.9Hz.



This information is subject to change without notice.For more information, please contact ITECH.

# Taipei

Add: No.918, Zhongzheng Rd., Zhonghe Dist., New Taipei City 235, Taiwan Web: www.itechate.com TEL: +886-3-6684333 E-mail: info@itechate.com

### Factory I

Add: No.108, XiShanqiao Nanlu, Nanjing city, 210039, China TEL: +86-25-52415098 Web: www.itechate.com

### Factory II

Add: No.150, Yaonanlu, Meishan Cun, Nanjing city, 210039, China TEL: +86-25-52415099 Web: www.itechate.com



